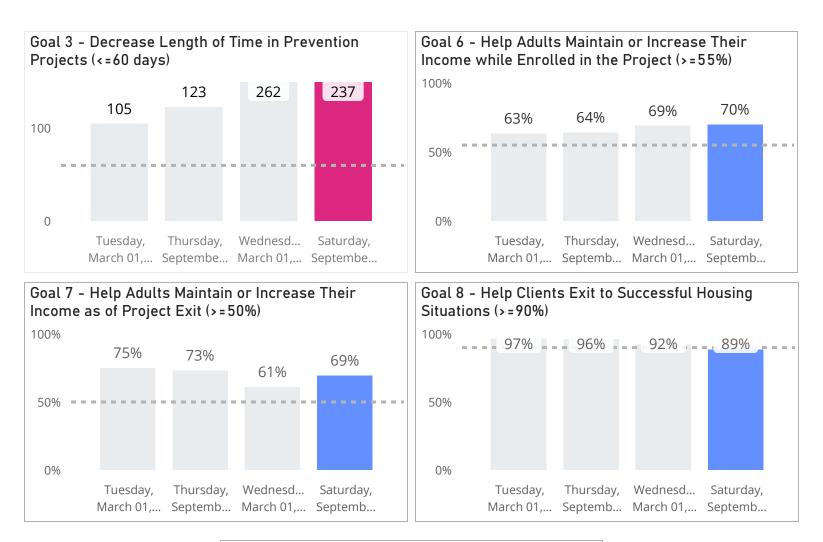
Orange County Homeless Prevention Goals & Outcomes

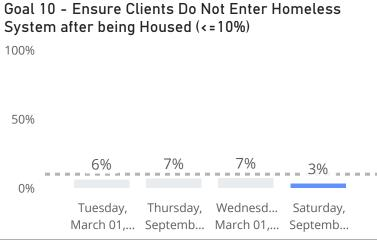
07/01/2022 to 06/30/2023

Homeless Prevention projects in the Orange County Continuum of Care (CoC) met **4 out of 5** thresholds as a project type.

Met Threshold

Did Not Meet Threshold





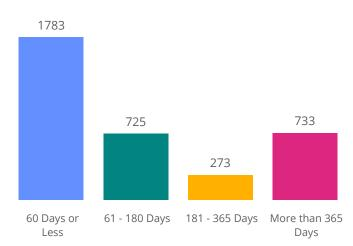
Goal 3 - Decrease Length of Time in Prevention Projects

Goal 3 Scores Threshold: <=60 Days						
Project Type Score 237	Chronically Homeless 216	Veterans 260	Households with Children 229	Households without Children 265	Households with only Children 258	
<i>n</i> = 3,514	<i>n</i> = 53	<i>n</i> = 153	n = 2,676	<i>n</i> = 802	<i>n</i> = 9	

Orange County CoC Goal: Homeless Prevention project enrollments are no longer than 60 days from project entry to project exit.

Why? Homeless Prevention projects are meant to provide "services and/or financial assistance necessary to prevent a person from moving into an emergency shelter or place not meant for human habitation." (<u>HUD Data Standards</u> <u>Manual</u>.) Because clients are considered to not yet be experiencing homelessness, it is important to target efforts to help prevent clients from falling into homelessness in a timely manner.

Enrollments by Length of Stay



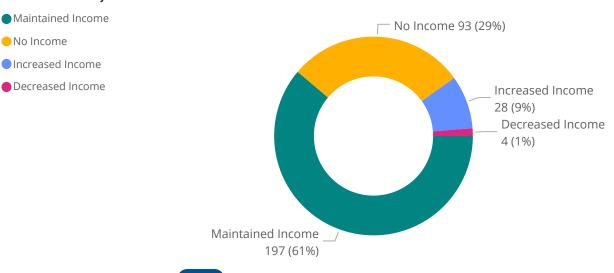
Goal 6 - Help Adults Maintain or Increase Their Income while Enrolled in the Project

Goal 6 Scores Threshold: >=55%						
Project Type Score 70%	Chronically Homeless 100%	Veterans 86%	Households with Children 67%	Households without Children 72%	Households with only Children N/A	
n = 322	<i>n</i> = 6	<i>n</i> = 28	<i>n</i> = 152	<i>n</i> = 169		

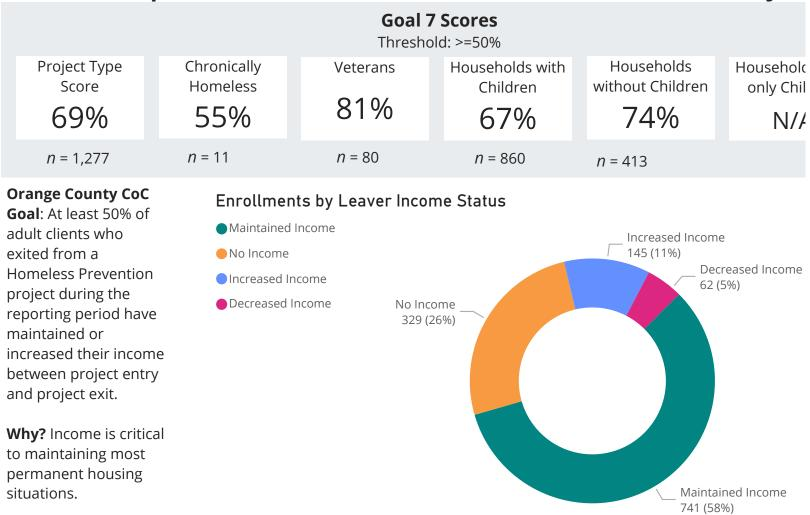
Orange County CoC Goal: At least 55% of adult clients who were enrolled in Homeless Prevention project during the reporting period have maintained or increased their income while being enrolled in the project.

Why? Income is critical to maintaining most permanent housing situations.

Enrollments by Leaver Income Status



Goal 7 - Help Adults Maintain or Increase Their Income as of Project



Goal 8 - Help Clients Exit to Successful Housing Situations

Goal 8 Scores Threshold: >=90%					
Project Type Score 89%	Chronically Homeless 19%	Veterans 92%	Households with Children 89%	Households without Children 86%	Household only Chil 800
<i>n</i> = 2,473	<i>n</i> = 16	<i>n</i> = 79	<i>n</i> = 2,206	<i>n</i> = 419	<i>n</i> = 5

Orange County CoC Goal: At least 90% of Homeless Prevention enrollments exit to a permanent housing situation.

Why? The goal of Homeless Prevention projects is to prevent clients from falling into Homelessness and place them into permanent housing.

Enrollments by Non-Permanent Exit Category



Goal 10 - Ensure Clients Do Not Enter Homeless System After Being Housed

Goal 10 Scores Threshold: <=10%						
Project Type Score 3%	Chronically Homeless 21%	Veterans	Households with Children 3%	Households without Children 2%	Households with only Children	
<i>n</i> = 14,674	<i>n</i> = 14	<i>n</i> = 251	<i>n</i> = 10,316	<i>n</i> = 4,177	<i>n</i> = 54	

Orange County CoC

Goal: No more than 10% of clients who exit from a Homeless Prevention project to a permanent housing destination subsequently return to the system.

Efforts should be made to ensure that clients who receive homelessness prevention services are stabilized in their housing and can successfully maintain the housing at the end of the period of service provision. Repeat interventions are time consuming for both clients and service providers and can be mentally taxing for clients.

Enrollments by Project Type Returned to

• PH - Rapid Re-Housing

Street Outreach

● PSH-OPH

• Emergency Shelter

Transitional Housing

10 (3%) 52 (13%) (0%) (0%) 119 (30%) 216 (54%)

