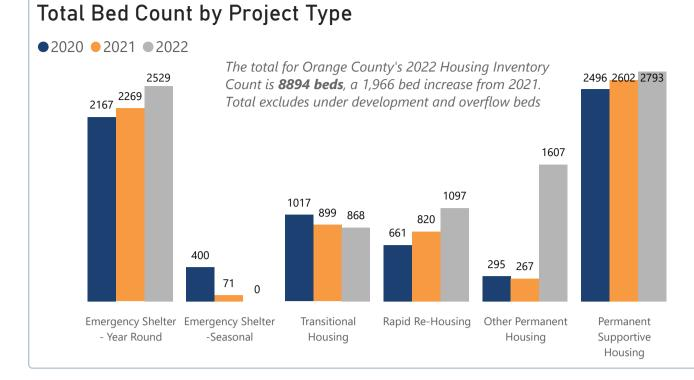
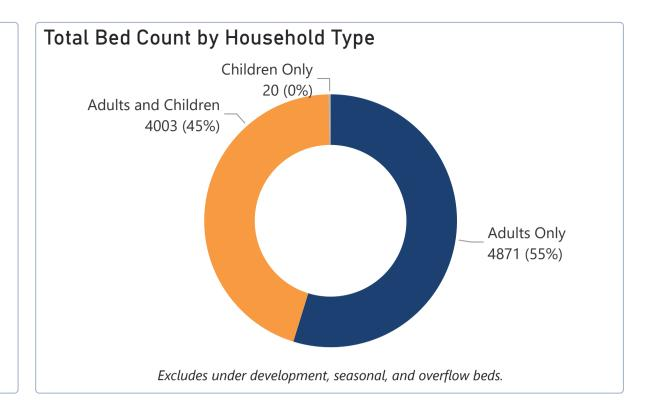
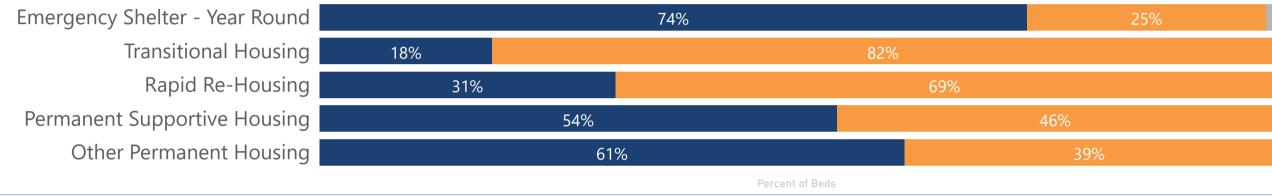
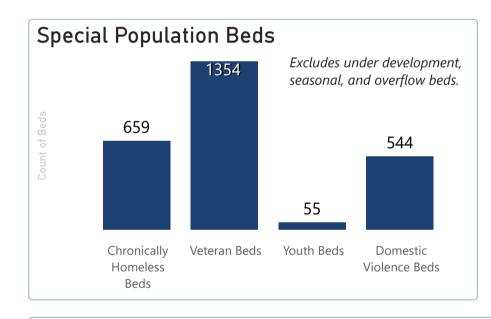
Orange County, CA (CA-602): 2022 Housing Inventory Count



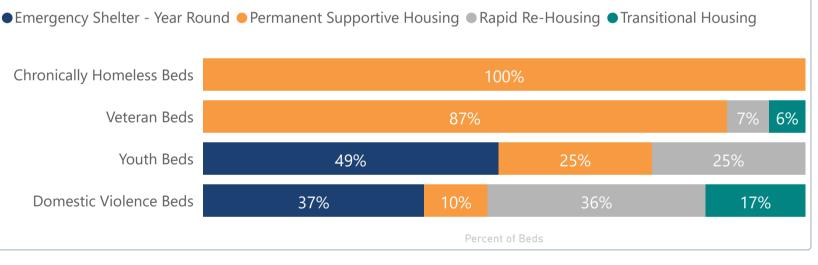


Bed Count by Project Type and Bed Type Excludes under development, seasonal, and overflow beds. Adults Only Children and Adults Children Only Emergency Shelter - Year Round 74% 25% Transitional Housing 18% 82% Rapid Re-Housing 31% 69%





Special Population Beds Distribution



Bed Utilization Includes year-round, seasonal, and overflow beds

Emergency Shelter

2875 Beds 74%

Transitional Housing			1607 Beds	63%		
Rapid Re-Housing					2793 Beds	100%
Permanent Supportive Housing					1097 Beds 95%	
Other Permanent Housing		868 Beds	39%			
09	6 20	% 40		80%	: 100'	1%
	Bed Utilization Rate					

