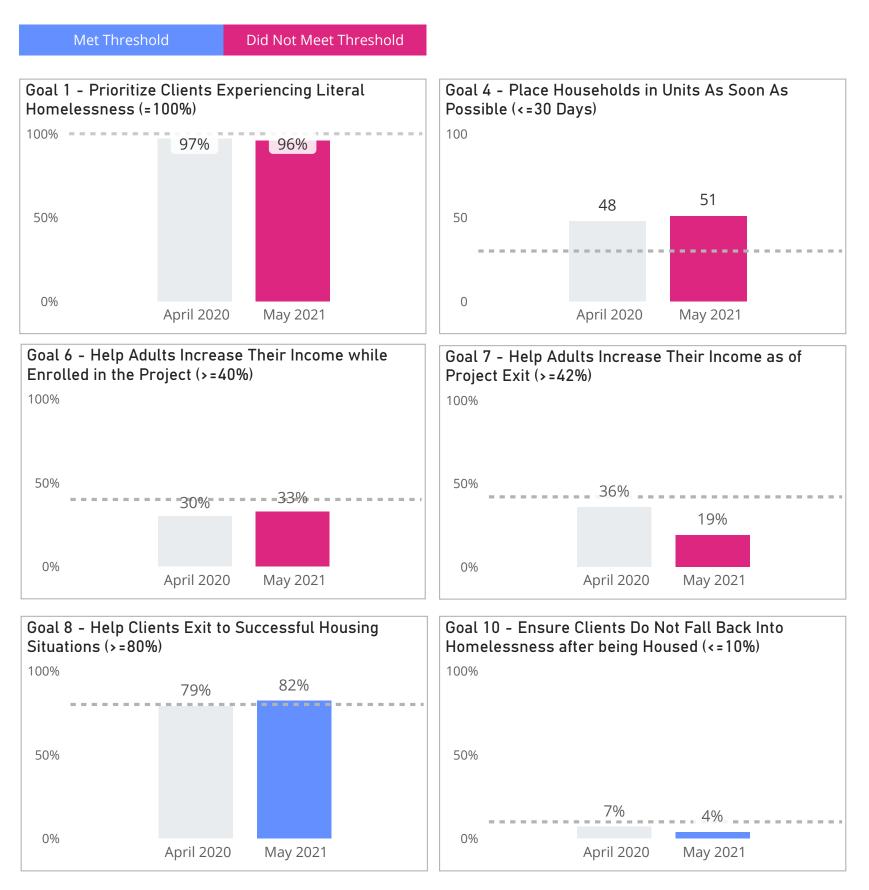
Orange County Rapid Re-Housing Goals & Outcomes 03/01/2020 - 2/28/2021

Rapid Re-Housing projects in the Orange County Continuum of Care (CoC) met **2 out of 6** thresholds as a project type.



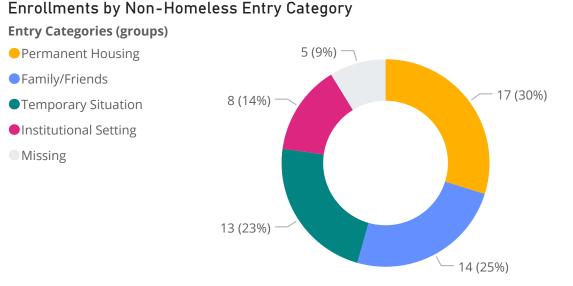


Goal 1 - Prioritize Clients Experiencing Literal Homelessness

Goal 1 Scores Threshold: 100%						
Project Type Score 96%	Chronically Homeless 100%	Veterans 99%	Households with Children 94%	Households without Children 97%	Households with only Children 0%	
<i>n</i> = 1,323	<i>n</i> = 291	<i>n</i> = 612	<i>n</i> = 584	n= 738	<i>n</i> = 1	

Orange County CoC Goal: 96% of head of household enroll in Rapid Re-Housing projects from homeless situations.

Why? Enrolling clients from literal homeless situations is important because clients experiencing literal homelessness are among the most vulnerable of all Orange County residents experiencing homelessness.



Goal 4 - Place Households in Units as Soon As Possible

Goal 4 Scores Threshold: <= 30 Days						
Project Type Score 51	Chronically Homeless 53	Veterans 85	Households with Children 40	Households without Children 61	Households with only Children	
<i>n</i> = 570	<i>n</i> = 117	<i>n</i> = 229	n = 272	n= 298		

Orange County CoC Goal: Households are placed in permanent housing units within 30 days of entering the project.

Why? It is critical to place households into Permanent Housing as soon as possible.







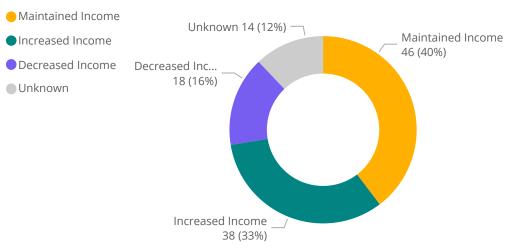
Goal 6 - Help Adults Increase Their Income while Enrolled in the Project

Goal 6 Scores Threshold: >=40%						
Project Type Score 33%	Chronically Homeless 33%	Veterans 35%	Households with Children 28%	Households without Children 36%	Households with only Children N/A	
<i>n</i> = 116	n= 27	<i>n</i> = 48	<i>n</i> = 46	<i>n</i> = 70		

Orange County CoC Goal: 33% of adult clients who were enrolled in a Rapid Re-Housing project during the reporting period have maintained or increased their income while being enrolled in the project.

Why? Income is critical to maintaining most permanent housing situations.

Enrollments by Leaver Income Status



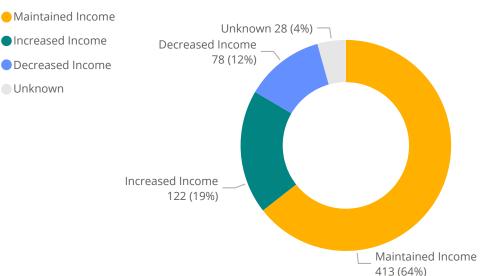
Goal 7 - Help Adults Increase Their Income as of Project Exit

Goal 7 Scores Threshold: >=42%						
Project Type Score 19%	Chronically Homeless 14%	Veterans	Households with Children 24%	Households without Children 14%	Households with only Children N/A	
<i>n</i> = 641	<i>n</i> = 140	<i>n</i> = 212	<i>n</i> = 353	n= 288		

Orange County CoC Goal: 19% of adult clients who exited from a Rapid Re-Housing project during the reporting period have increased their income between project entry and project exit.

Why? Income is critical to maintaining most permanent housing situations.

Enrollments by Leaver Income Status





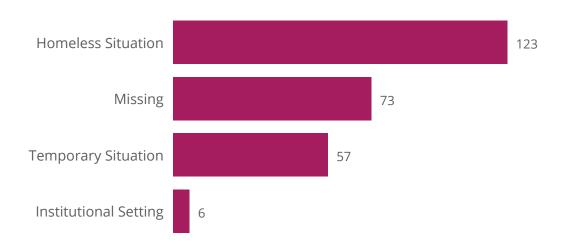
Goal 8 - Help Clients Exit to Successful Housing Situations

Goal 9 Scores Threshold: >=80%							
Project Type Score 82%	Chronically Homeless 76%	Veterans 76%	Households with Children 84%	Households without Children 77%	Households with only Children 50%		
<i>n</i> = 1,452	<i>n</i> = 209	n = 277	<i>n</i> = 1,073	n= 375	<i>n</i> = 4		

Orange County CoC Goal: At least 80% of Rapid Re-Housing clients have exited to Permanent Housing.

Why? The goal of Rapid Re-Housing is to place clients in permanent housing.

Enrollments by Non-Permanent Exit Category



Goal 10 - Ensure Clients Do Not Fall Back Into Homelessness after being Housed

Goal 10 Scores Threshold: <=10%							
Project Type Score 4%	Chronically Homeless 6%	Veterans	Households with Children 0%	Households without Children 4%	Households with only Children N/A		
n = 2,347	<i>n</i> = 307	<i>n</i> = 461	<i>n</i> = 53	n= 2294			

Orange County CoC Goal: No

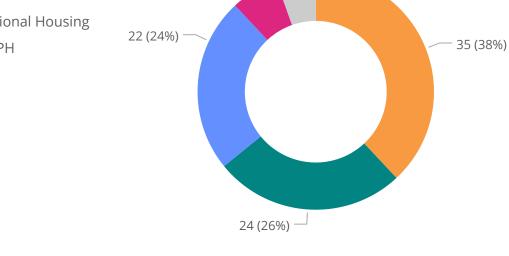
more than 10% of clients who exit from a Rapid Re-Housing project to a permanent housing destination subsequently return to the system.

Efforts should be made to ensure that clients who receive homelessness prevention services are stabilized in their housing and can successfully maintain the housing at the end of the period of service provision. Repeat interventions are time consuming for both clients and service providers and can be mentally taxing for clients.

Enrollments by Project Type Returned to

- Rapid Re-Housing
- Emergency Shelter Street Outreach
- Transitional Housing





6 (7%)

5 (5%) -

Enrollments by Initial Permanent Housing Exit Type

