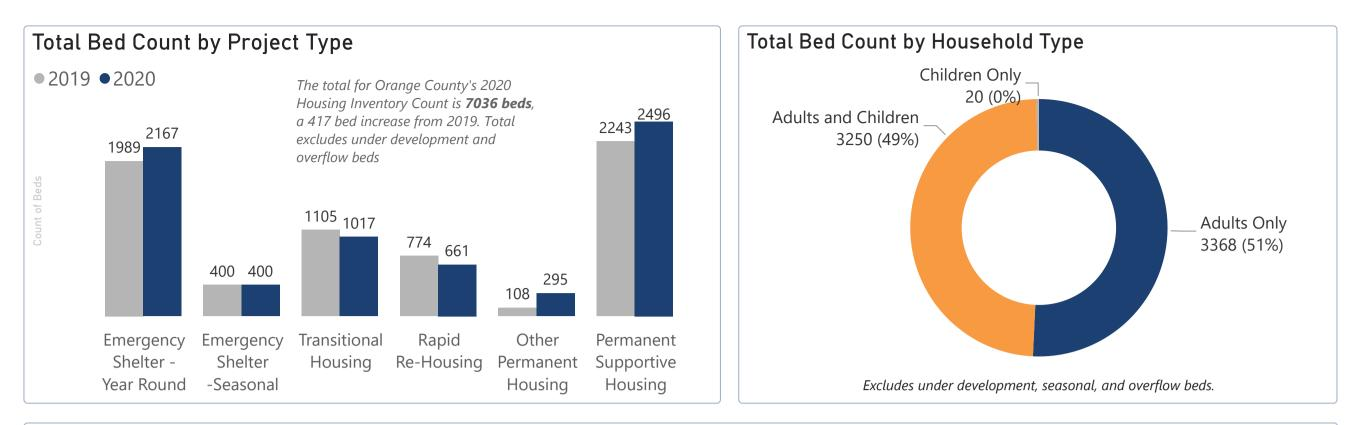
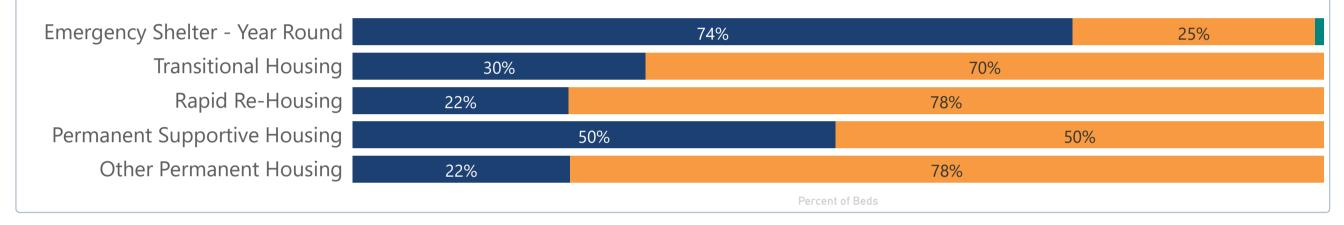
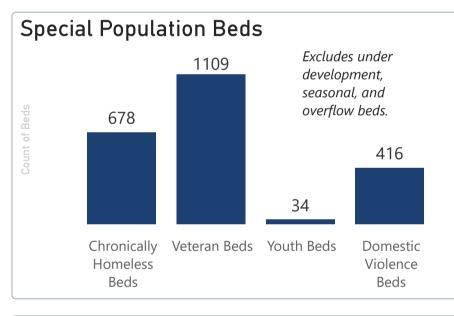
## Orange County, CA (CA-602): 2020 Housing Inventory Count



## Bed Count by Project Type and Bed Type Excludes under development, seasonal, and overflow beds.

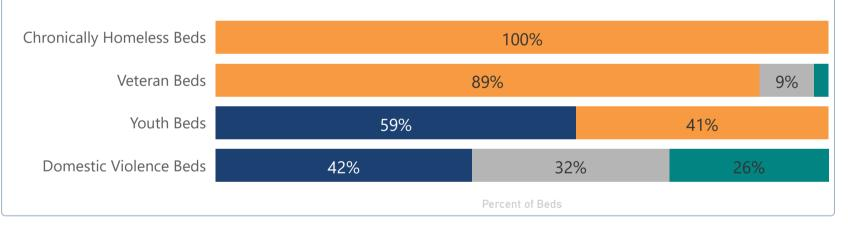
• Adults Only • Children and Adults • Children Only





## Special Population Beds Distribution


• Emergency Shelter - Year Round • Permanent Supportive Housing • Rapid Re-Housing • Transitional Housing



Bed Utilization Excludes under development beds.

**Emergency Shelter** 

2714 Beds 81%



HMIS Participation Excludes under development, overflow, seasonal, and domestic violence beds. 23 projects do not participate in HMIS: HMIS Participating
Not Participating 12 Emergency Shelter 8 Transitional Housing **Emergency Shelter** 19% 81% 1 Rapid Re-Housing 2 Permanent Supportive **Transitional Housing** 62% 38% Housing Rapid Re-Housing 81% 19% Permanent Supportive Housing 97% Other Permanent Housing 100% Percent of Beds

